



New Whirlpool VENT HOB





# **VENTHOB**

# Hob with integrated hood



#### **EXCLUSIVE FLUSH GRID DESIGN**

**ONE SLIDER** 

Stylish and high-tech touch control.

#### **AUTOMATIC HEAT UP**

allows the set power to be reached more quickly.

#### **KEEP WARM**

allows the maintenance of heat at a constant temperature, at an optimized power level.

#### **PAUSE**

allows suspending any function active on the hob bringing the cooking power to 0.

#### **POWER LIMITATION**

allows setting maximum absorption (7.4kW - 4.5 kW - 3.1 kW)

A ENERGY CLASS

#### SAFE ACTIVATION

activates the hob only in the presence of pots on the cooking zone.

#### **SAFETY SHUT DOWN**

each cooking zone has a maximum operating time, which depends on the maximum power level set.

#### **AUTOMATIC ASPIRATION SPEED**

hood turns on at the most suitable speed, adapting its extraction capacity to

the highest cooking level used in the cooking zone.

	НОВ	HOOD
Power Levels	9	3
Booster	1	2
Cooking zones	4	N/A
Air flow boost	N/A	630 m3/h





THE VENT HOB OPPORTUNITY

UNIQUE GRID DESIGN, MAXIMUM HOB FLEXIBILITY

# Whirlpool


## **FULL FLEXIBILITY ON THE HOB**

Flush execution on the glass, allow edge to edge sliding pot. Possibility to move the pots from one side to another without obstacles.

### **UNIQUE GRID DESIGN**

Die cast aluminium grid with Teflon coated 5 stars material.

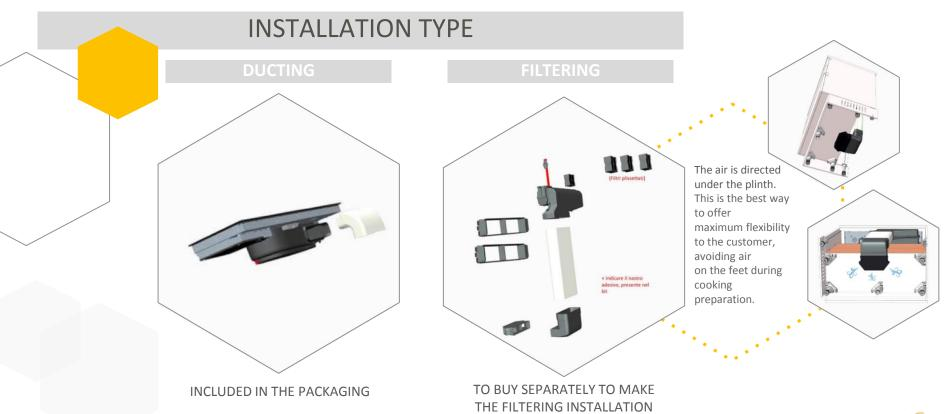
Teflon capability: scratchproof, non-stick, low friction, non-wetting, easy to clean. Slim design grant easy handling. Competitors offer grids in cast iron that are very heavy and difficult to clean: customers are scared to damage the hob accidentally.



# THE VENT HOB OPPORTUNITY

Whirlpool

FLEXIBLE INSTALLATION WITH ONLY ONE CODE





# **VENTHOB**

# DUCTING and FILTERING INSTALLATION UNDERPLINTH

## **ELICA VENTHOB INSTALLATION**



**Ducting** 



Customized ducting installation

Filtering



Direct ventilation under the plinth Dedicated kit with pipes and charcoal filters

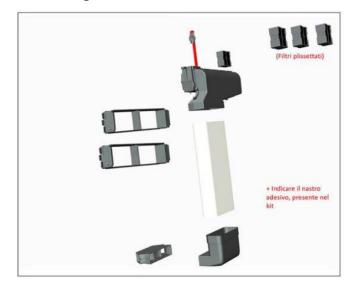




Included in the packaging

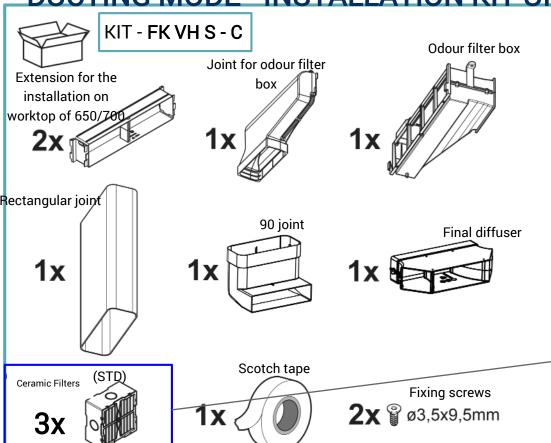


# To buy separately to make the filtering installation




## **DUCTING MODE - INSTALLATION KIT UNDERPLINTH**





#### INSTALLATION KIT TO BUY SEPARATELY





FK VH S - C 859991633860 Kit to buy separately to install the product in filtering mode



**CF VH 4 - C** 859991633870

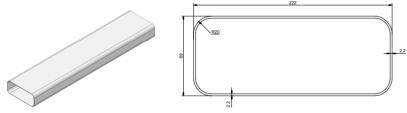
Code for <u>Ceramic</u> filters for replacement only Regenerable in the oven at 200 ° for 45 min (every 2-3 months) up to a maximum of 5 years.

# FILTERING MODE - INSTALLATION "BACK EXIT"

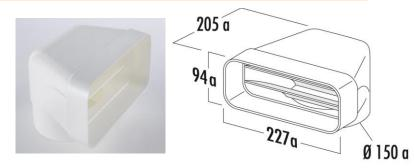









ROUND VERTICAL FITTING 146 94x227			
12NC	EAN	COMMERCIAL CODE	
859991627580	8003437620690	VH DUCT RV D146 07	



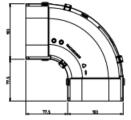
# FILTERING MODE - INSTALLATION "LATERAL EXIT"



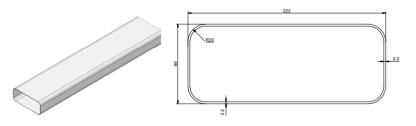


VERTICAL FITTING 90° 94x227			
12NC	EAN	COMMERCIAL CODE	
859991627590	8003437620706	VH DUCT RV 05	



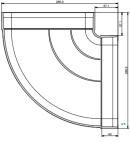


RECTANGULAR TUBE 1000x89x222			
12NC	EAN	COMMERCIAL CODE	
859991627570	8003437620683	VH DUCT TUBE 991	



HORIZONTAL FITTING 90° 94x227x288			
12NC	EAN	COMMERCIAL CODE	
859991627600	8003437620713	VH DUCT RO 04	





Whirlpool Corporation - Confidential